Procurement Analytics

Data Management and Business Performance Management

Prof. Dr. Ingo Claßen

Hochschule für Technik und Wirtschaft Berlin

Overview

KPIs and Dashboards

Procurement Data Mart

References

Overview

- Compliance Rate
- Supplier Defect Rate
- Supplier Lead Time
- Purchase Order Cycle Time
- Supplier Availability
- Cost per invoice and PO
- Rate of Emergency Purchases
- Spend Under Management (SUM)
- Price Competitiveness

Compliance Rate – Description

- Ratio of disputed invoices to total invoices
- Ratio of deliveries in time to all deliveries
- Difference between price paid and price quoted
- ► Difference between contracted reaction time to actual reaction time
- ► Ratio of service delivered outside SLA to total services delivered
- Ratio erroneous deliveries to all deliveries

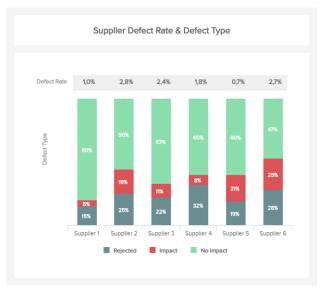
Compliance Rate - Sample Dashboard



Supplier Defect Rate – KPIs

Ratio of substandard products to total number of products tested

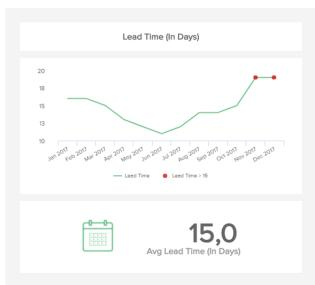
Supplier Defect Rate - Sample Dashboard



Supplier Lead Time – KPIs

- Difference between shipping time and order time (after PO acceptance)
- Difference between delivery time and order time (after PO acceptance)

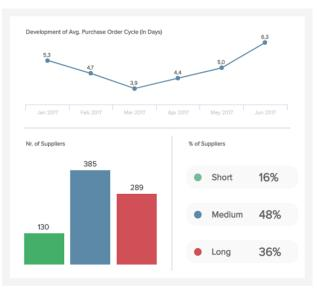
Supplier Lead Time – Sample Dashboard



Purchase Order Cycle Time – KPIs

- Difference between requisition time (inhouse) and order submission time (to supplier)
- Difference between delivery time (from supplier) and payment time time (to supplier)

Purchase Order Cycle Time - Sample Dashboard



Supplier Availability - KPIs

Ratio of the number of time items available on suppliers side to number of orders placed with supplier

Supplier Availability – Sample Dashboard



Cost of Purchase Order – KPIs

- Cost per purchase order
- Cost per invoice

Cost of Purchase Order – Sample Dashboard



Rate of Emergency Purchases – KPIs

Ratio of emergency purchases to the total number of purchases

Spend Under Management – KPIs

Ratio of total approved spend to total spend

Price Competitiveness – KPIs

 Difference between prices paid to suppliers and prices listed on procurement market intelligent sites

Procurement Data Mart

- Consolidated and integrated data store
- Base for KPI calculation
- Not easy to construct
- Many source systems to be considered
- Complex KPIs

Source Systems

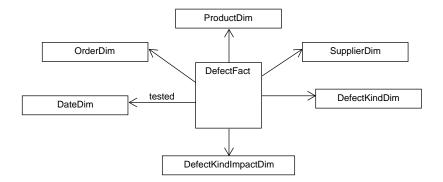
- Order management
- Warehouse management
- Qualtity assurance
- Accounts payable
- Contract management
- Market intelligent sites

Dimensions

- Supplier
- Purchase Order
- Date / Time in different roles
- Geography
- Product
- Contract term (eg. deliver within 2 days)
- DefectKind (eg. no defect, damaged, insufficient performance, leakage)
- DefectKindImpact (eg. no impact, impact, rejected)
- CycleDurationKind (e.g short, medium, long)
- PurchaseKind (eg. maverick, controlled)

Example Star Schema

► Factless fact table



References

- 11 Essential Procurement KPIs You Can't Ignore https://kissflow. com/procurement-process/11-essential-procurement-kpis/
- Procurement Key Performance Indicators and Metrics https://www. datapine.com/kpi-examples-and-templates/procurement